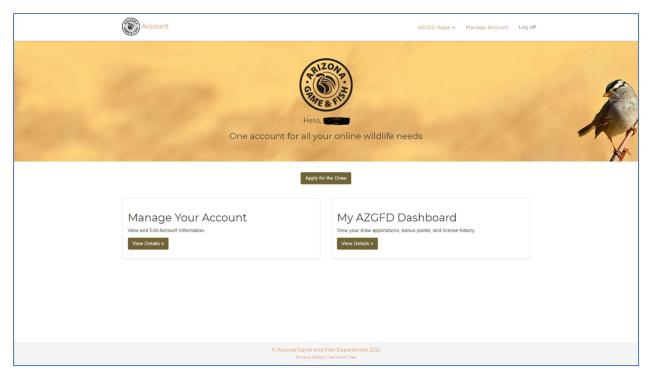
# Step by Step guide to obtaining a Fishing License Online for a Scout

# Step 1: Register at <a href="https://accounts.azgfd.com/Account/Register">https://accounts.azgfd.com/Account/Register</a>

Type in Your Scout's information:

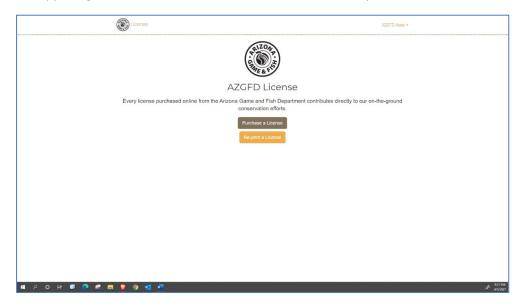
	Account	AZCFDApps - Log in Degister	
Create your Arizona Game and Fish Department account			
	If you have done business with the Depart 5:00PM AZ Time Monday thro	tment before, please stop and call (602) 942-3000 between the hours of 8:00AM and ough Friday, and press option #4 or #5. You may already have an account.	
		*All fields are required	
	First Name		
	Middle Name		
	Last Name		
	Suffix		
	Birthday		
	Confirm Birthday		
	Country Code(1 for the U.S.)	1	
	Phone Number		
	Emeil	•	
	Password	•	
	Username	•	
		✓ Immort a robot	
	Privacy Policy. Please be aware that the Arizona Game	to the State of Antonia that I have read and agree to the Antonia Came and Fish Department's time of the and and Fish Department's Term of the and Privacy Policy are both select to change. It show heekly certify to the State department of the Camera of the Antonia Camera of Fish Department. Any false deformation provided to the content for endforcement eny large presentation.	
		Register	
		© Arizona Game and Fish Department 2021 Privacy Policy   Terms of Use	

- Step 2: Validate the email address used by checking that email for a confirmation email
- Step 3: Login back into the site with your new credentials and Select Manage Account in the Upper right:




Step 4: Under the Manage Account, Update Customer Information, then residence address, then Residency Status in that specific order.

Step 5: After completing the Manage Account updates, select the pull down menu on AZGFD Apps in the upper right and select 'hunt/fish licenses', which takes you to this screen:

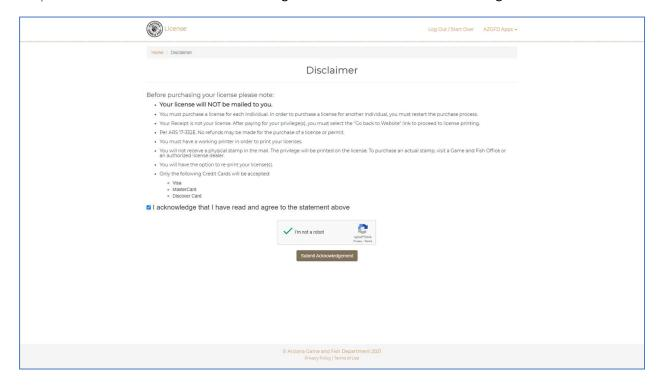


Step 6: Select 'Purchase a License'

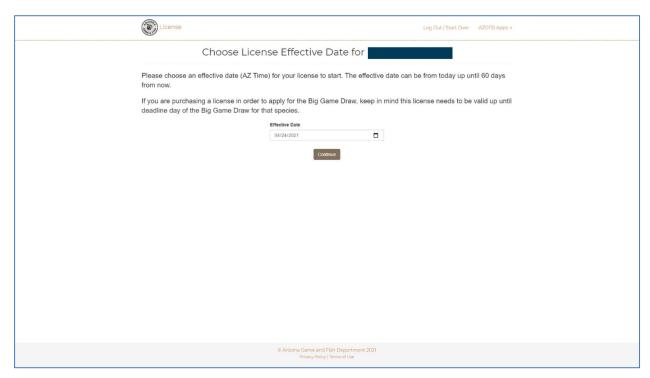
Step 7: Review the Info on this page and click Continue:



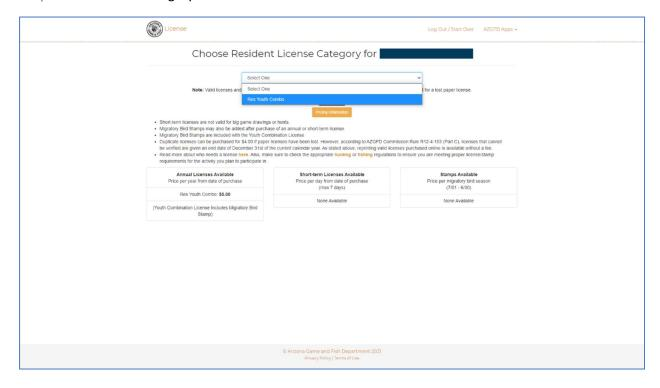
#### Step 8: Read the Disclaimer and acknowledge and then click Submit Acknowledgement:



## Step 9: Set the Effective Date for 4/24/2021 and click Continue:



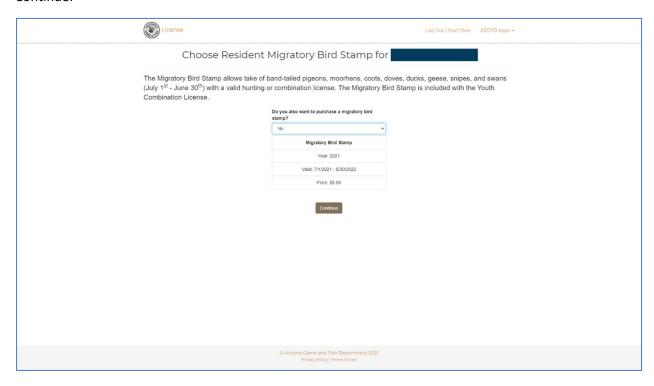
Step 10: Select the Category as Res Youth Combo and click continue:



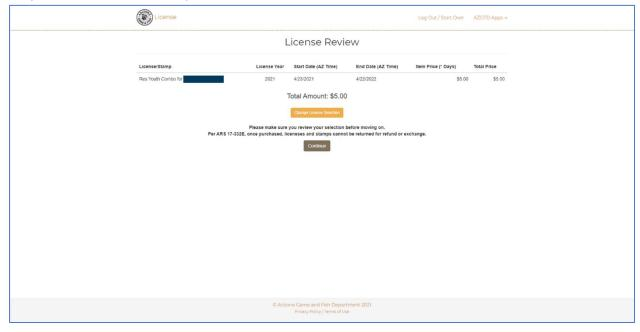
## Step 11: Answer the Small game Survey as applicable and Click Continue:



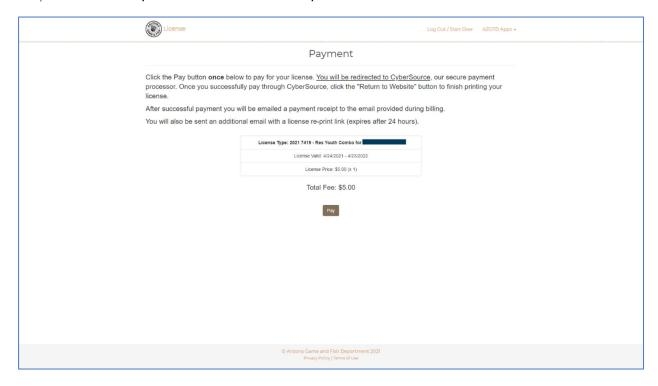
Step 12: Choose whether you want to add Migratory Bird Hunting (Most will select No), then click Continue:



Step 13: Review the License purchase info and click Continue:



Step 14: Select "Pay" to be redirected to the Payment Information Screens:



Step 15: Complete the Payment pages and then Print your License.

Congratulations, you are done!